SYLVANIA

ToLEDo LYNX TE ToLEDo Lynx TE 2250LM GX24Q 840 SL 0030228



SYLVANIA

Product features

- LED replacement for compact fluorescent Lynx-TE lamps
- 30,000 hours average rated life (L70 F50)
- 3 years warranty
- Quick, simple and safe replacement without rewiring
- Direct retrofit easiest way to upgrade existing luminaires to LED technology
- Suitable for electronic ballast/ ECG ballast
- Compact and durable construction
- Minimum and maximum operating temperature: -20°C to 45°C
- Low energy consumption and no flickering
- Ideal for commercial and residential applications including offices, hotels, restaurants, warehouses, supermarkets, corridors, in addition to living rooms, kitchens and garages
- Warning: ToLEDo Lynx TE lamps are not suitable for magnetic ballast/CCG and direct mains 220-240V AC operation



PRODUCT OVERVIEW

Product name	ToLEDo Lynx TE 2250LM GX24Q 840 SL
Technology	LED
Lamp shape	U shape
Туре	LED exchangeable
Cap/Base	GX24q-4
Lamp finish	Opal
General application	Hospitality, Logistics & Industry, Residential & Consumer
ETIM Class	EC001959
E-number FI	4941333
Warranty	3 years
Colour temperature (K)	4000
Light colour	Cool White
CRI (Ra)	80
Colour Variation Initial (SDCM)	SDCM6
Beam Angle (°)	280
Photobiological Risk Group	RG0
Wattage (W)	20

SYLVANIA

ToLEDo LYNX TE ToLEDo Lynx TE 2250LM GX24Q 840 SL 0030228

Dimmable	No
IP rating	IP20
Product EAN number	5410288302287

DATA TABLE

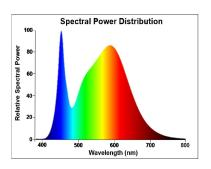
General data	
Product name	ToLEDo Lynx TE 2250LM GX24Q 840 SL
Technology	LED
Lamp shape	U shape
Туре	LED exchangeable
Cap/Base	GX24q-4
Lamp finish	Opal
General application	Hospitality, Logistics & Industry, Residential & Consumer
Operating temperature range (°C)	-20°C+45°C
ETIM Class	EC001959
E-number FI	4941333
Warranty	3 years
Optical data	
Colour temperature (K)	4000
Light colour	Cool White
CRI (Ra)	80
Colour Variation Initial (SDCM)	SDCM6
Beam Angle (°)	280
Photobiological Risk Group	RG0
Electrical data	
Wattage (W)	20
Equivalent watt (W)	42
Primary Supply/Product voltage - min (V)	100
Primary Supply/Product voltage - max (V)	100
Control gear required	Yes
Dimmable	No
Inrush Current (A)	15
Inrush Duration (μs)	200
Lamp Energy Label (class)	F
Lifetime data	
Lifespan L70 B50	30000
Licopali L/V DOV	30000
Physical data	
IP rating	IP20
Nominal Product Length (mm)	167
Nominal Product Width (mm)	45
Nominal Product Height (mm)	45
Weight (kg)	0.102

SYLVANIA

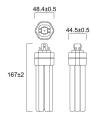
ToLEDo LYNX TE ToLEDo Lynx TE 2250LM GX24Q 840 SL 0030228

Packaging	
Single packaging type	Carton
Product EAN number	5410288302287
Packaging single length / height (cm)	5.0
Packaging single width (cm)	5.0
Packaging single depth (cm)	17.4
DUN14 (outer)	15410288302284
Units per outer package	6
Packaging outer length / height (cm)	16.3
Packaging outer width (cm)	11.2
Packaging outer depth (cm)	21.8
Safety data	
Optimal operating condition (°C)	-20-45
Breakage cleaning instructions	Not applicable
Special purpose lamp	No
Dry applications use only	No
Suitable for household illumination	Yes
Safety message	Not suitable for household

PHOTOMETRY

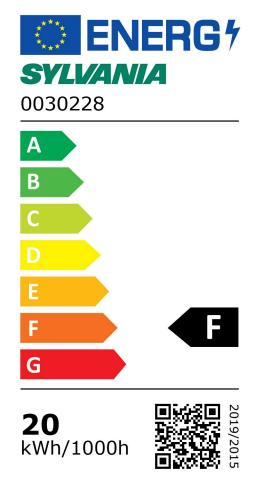


TECHNICAL DRAWINGS





ToLEDo LYNX TE ToLEDo Lynx TE 2250LM GX24Q 840 SL 0030228





ToLEDo LYNX TE ToLEDo Lynx TE 2250LM GX24Q 840 SL 0030228

